

# MODEL 7320 DUAL DRINKING AND BOTTLE FILLER STATION

Designed to be a convenient station to refill reusable water bottles with filtered water. Combination wall mounted filtered water bottle filler and handicap accessible drinking fountains.



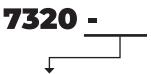
## **FEATURES**

- Stainless steel bottom plate comes standard
- Access plates are vandal resistant and provide easy maintenance
- Push button chrome plated brass valve recessed in 3/8" steel plate
- Steel bubbler guard(s) and chrome plated brass bubbler
- Adjustable flow regulation
- Heavy 3/8" sheet steel arm
- 18 gauge brush finished stainless steel receptor with a vandal resistant chrome plated brass drain plug
- Stainless steel supply fittings connected to reinforced tubing
- Woodland green powder coat finish with optional colors and stainless steel (-SS) available
- In-line mesh screen strainer
- Replaceable in-line water filter
- 10-3/4" diameter steel pipe(s) with 3/16" wall thickness
- Delivers 8.0 GPH of chilled water refreshment
- Supply complete with 1/2" IPS lock shield screwdriver stop
- 1-1/4" IPS waste pipes included with every fountain



## **ORDERING OPTIONS**

Part Number

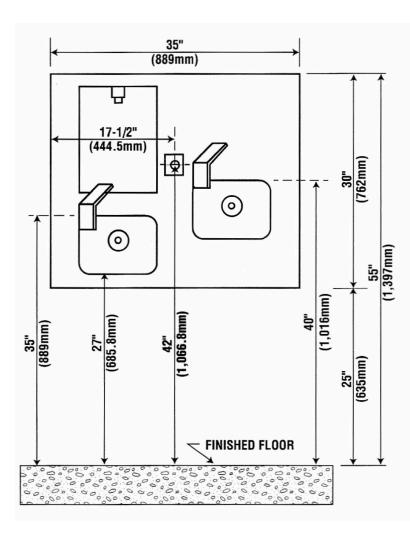


Optional

 SS: Stainless steel finish

 RV: Reverse heights

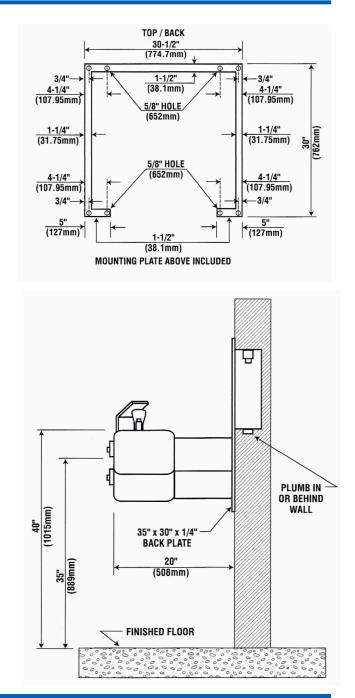
#### 7320 -



## DIMENSIONS

All dimensions subject to manufacturing variance of plus or minus 1/4'' (6 mm)

**7320** 309"H x 20 3/4"L





### 7320-RV

